

CANCER FACT SHEET 2022

INVASIVE TUMOURS

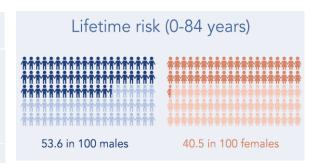
ICD-10 C00-C43; C45-C97 + MDS & MPN

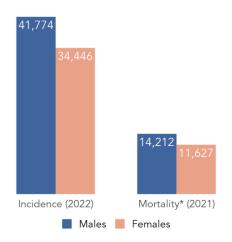


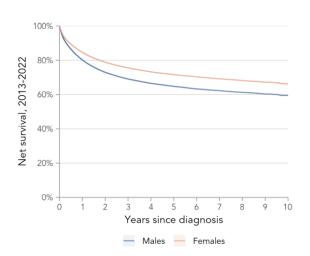
Key facts

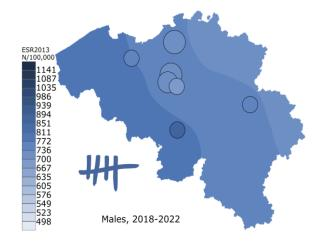
- **76,220** new diagnoses in 2022
- 25,839 deaths* due to cancer in 2021
- 5-year net survival of **69.2%**

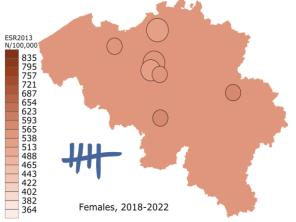
*Mortality excluding MDS & MPN







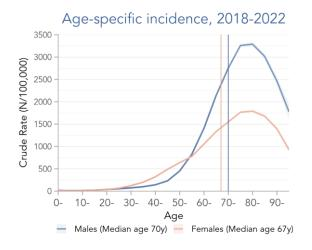


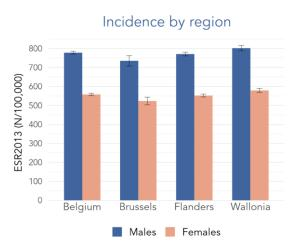


INCIDENCE



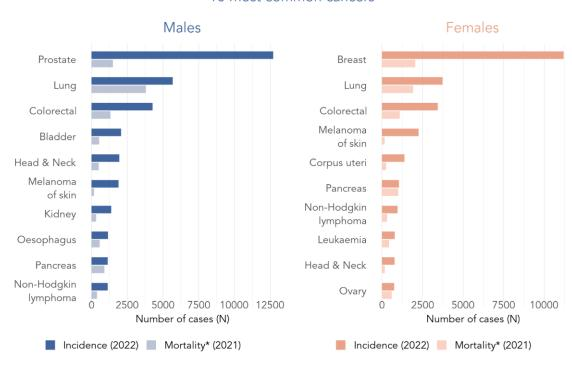






- Median age at diagnosis for cancer is 69 years
- There is a higher risk of cancer diagnosis in Wallonia, compared to the other regions
- Prostate and Breast cancer are the most common cancers in males and females, respectively

10 most common cancers

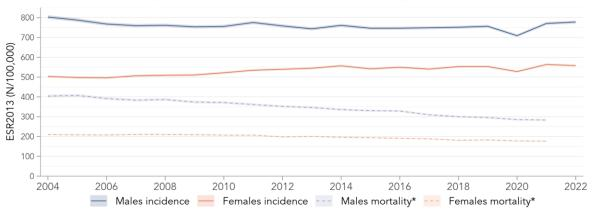




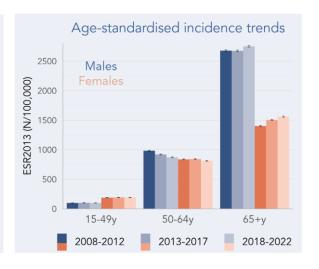
****NOTION NOTICE TO SERVIVAL**

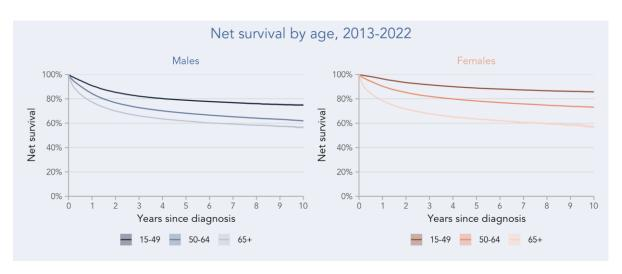


Age-standardised incidence and mortality, 2004-2022



- Cancer is **more common in males** than in females; male to female ratio of 1.2
- Cancer mortality in males is decreasing with an average annual percentage change of -2.2%
- Cancer mortality in females is decreasing with an average annual percentage change of -1.1%

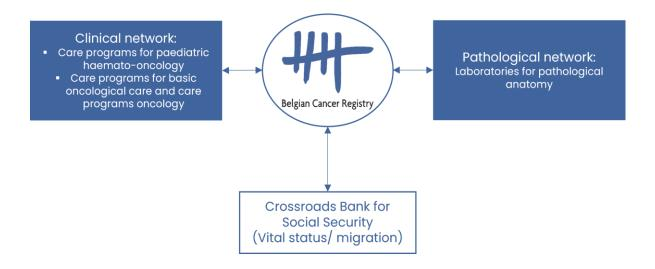






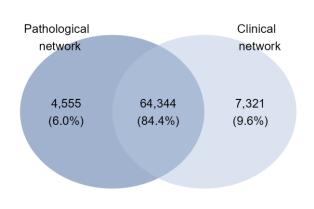
DATA FLOW

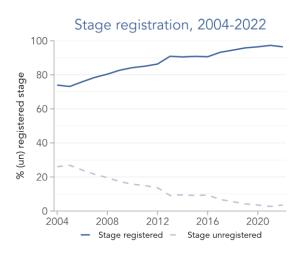




The Belgian Cancer Registry receives data from several sources:

- Oncological and paediatric haemato-oncology centres, also called 'clinical network', provide notification and registration of all malignant tumours known in their care program.
- Laboratories for pathological anatomy, also called 'pathological network', provide notification and
 registration including pathological reports of microscopically confirmed cancer diagnoses. Using these
 reports, the Belgian Cancer Registry performs quality control on the data from the oncological
 programs and the paediatric centres.
- The Crossroads Bank for Social Security provides additional data on vital status.





CONCEPTS & ABBREVIATIONS





- **Absolute numbers (N):** The number of newly registered cancer diagnoses observed for a given period of time. All figures and numbers in this cancer fact sheet are based on diagnoses of Belgian residents.
- **Crude Rate (CR):** The crude rate is obtained by dividing the absolute number of diagnoses (N) by the corresponding population size at risk (N/100,000).
- **ESR2013:** Incidence rates standardised to the 2013 revised European Standardised Population (ESP): standardisation is needed to accommodate for differences in population size and age distribution (over time or among regions). An important factor in interpreting trends in cancer incidence is population ageing, as cancer is an age-dependent disease. For a higher proportion of elderly people in the population, a higher total number of cancer diagnoses can be expected for the same cancer risk. When only absolute numbers (N) or Crude Rate (CR) results are used, a misleading picture of the actual changes in the risk of a cancer diagnosis could be obtained. Therefore, direct standardisation is needed to evaluate the evolution of the risk of cancer diagnosis over time or among regions.
- Cancer maps: Cities with at least 150,000 inhabitants are directly represented on the map as circles with a diameter relative to the population size, and a colour shading indicating the actual calculated ESR2013 in that city. The 19 municipalities of the Brussels Capital Region (more than 1,000,000 inhabitants) are divided in three separate circles, based on socio-economic parameters. The socio-economic status is lowest in the westernmost circle and highest in the easternmost circle. Methodological information is available in 'Cancer burden in Belgium 2004-2017, Belgian Cancer Registry, Brussels, 2020'.
- **Stage:** Cancers are reported with a stage, labelled with a Roman numeral with IV being the most advanced stage. The stage is based on the T-category (extent of the tumour), the N-category (absence or presence and extent of the regional lymph node metastasis) and the M-category (absence or presence of distant metastasis). Stage is reported as a combination of both clinical and pathological stage with priority given to the pathological stage. Clinical information about distant metastases (cM) will always be taken into account, and in case of neo-adjuvant therapy, priority is given to the clinical stage. If stage is unknown, not applicable or not submitted to the Belgian Cancer Registry, the stage is reported as 'unregistered stage'. Stage is reported according to the TNM 8th edition: J.D. Brierley, M.K. Gospodarowicz, Ch. Wittekind. TNM Classification of Malignant Tumours, 8th edition: UICC, 2017.
- **Net survival:** often also called the relative survival, is an estimate of the survival probability when other causes of death beside the cancer type(s) under study are excluded. As examples of other causes of death, patients with the cancer type(s) under study could also die because of an accident or unrelated cardiac conditions, etc.
- **95% CI:** 95% confidence intervals are indicated with a shaded band or whiskers in the figures. The 95% CI is a range of values that has 95% chance to contain the true mean value.
- MDS & MPN: Myelodysplastic syndrome and myeloproliferative neoplasm
- The inclusion criteria of this cancer fact sheet are all cancers except non-melanoma skin cancers. We strive towards a registration of cancer incidence that is as complete as possible, including non-melanoma skin cancers. However, we are aware that a complete registration of these types of skin cancer is complex. Since there are a large number of these tumours and because most of these skin cancers are not life-threatening for the patient, they are, in contrast with other malignant neoplasms, not always registered in detail by all our sources.

*Mortality statistics in Belgium are collected and managed by the three Regions (Flemish Region: Agentschap Zorg en Gezondheid; Brussels-Capital Region: Observatorium voor Gezondheid en Welzijn van Brussel-Hoofdstad/ l'Observatoire de la Santé et du Social de Bruxelles-Capitale; Walloon Region: Agence Wallonne de la Santé, de la Protection sociale, du Handicap et des Familles (AVIQ). The Directorate General Statistics Belgium is responsible for collecting and merging the data coming from the regional agencies. Mortality data used in this cancer fact sheet are collected from the Directorate General Statistics Belgium and encompasses the period 2004-2021).

Recommended reference: Cancer Fact Sheets 2022, Belgian Cancer Registry (BCR), 2024